EN54C series power supply unit Power supplies for fire alarm systems 27,6 V DC



EN

Power supplies EN54C series v.1.0/III CODE: NAME:

Power supplies for fire alarm systems and smoke and heat control systems.





Power supply unit for fire systems used in building industry.

Declared performance: Fire safety.

Certificate of constancy of performance: 1438-CPR-0628

Certificate of admittance: 3501/2019

Conformity: EN 54-4:1997+AC:1999+A1:2002+A2:2006

EN 12101-10:2006+AC:2007 EN 12101-10:2005+AC:2007

"This product is suitable for the systems designed in compliance with the standards EN 54-4 and EN 12101-10"

Functional requirements	Requirements according to standards	Power supplies EN54C series
Two independent power sources	YES	YES
External Power Supply failure indication	YES	YES
Two independent power supply outputs protected against short-circuit	YES	YES
Temperature-compensated battery charging	YES	YES
Measurement of the resistance of the battery circuit	YES	YES
Low battery indication	YES	YES
Recharging the battery to 80% of the rated capacity within 24 hours	YES	YES
Deep discharge battery protection	YES	YES
Short-circuit protection of battery terminals	YES	YES
Battery fuse failure indication	YES	YES
Charging circuit failure indication	YES	YES
Short-circuit protection	YES	YES
Overload protection	YES	YES
Output of collective failure ALARM	YES	YES
EPS technical output	YES	YES
Low output voltage indication	-	YES
High output voltage indication	-	YES
Indication of power supply failure	-	YES
Overvoltage protection	-	YES
Input of an external failure indication EXTi	-	YES
Tamper indicating enclosure opening	-	YES

EN54C series power supply unit Power supplies for fire alarm systems 27,6 V DC



PSU features

- Compliant with the requirements of the EN 54-4:1997+AC:1999+A1:2002+A2:2006 and EN 12101-10:2005+AC:2007 standards and pt. 12.2 of the Regulation of the Minister of Interior and Administration of the Republic of Poland of 20.06.2007
- 27,6 V DC uninterruptible power supply
- available versions with 2 A / 3 A / 5 A / 10 A current efficiencies
- available versions with space for 7 Ah 65 Ah batteries
- independently protected outputs AUX1 and AUX2
- high efficiency (up to 89%)
- low level of voltage ripple
- microprocessor-based automation system
- measurement of the resistance of the battery circuit
- automatic temperature-compensated charging
- automatic battery test
- · two-stage battery charging process
- · accelerated battery charging
- · monitoring of the continuity of the battery circuit
- · monitoring of the battery voltage
- monitoring of charging and maintenance of the batteries
- cooperation with EN54C-LB4 and EN54C-LB8 fuse modules (optional equipment)
- cooperation with EN54C-LS4 and EN54C-LS8 sequential modules (optional equipment)
- optical indication LED panel

- deep discharge battery protection (UVP)
- battery overcharge protection
- the LoB low battery voltage indication
- battery output protection against short-circuit and reverse connection
- · output voltage control
- fuse monitoring of AUX1 and AUX2 outputs
- relay output of collective failure ALARM
- EPS relay output indicating 230 V power loss
- the EXTi input of external failure
- · protections:
 - SCP short-circuit protection
 - OLP overload protection
 - OVP overvoltage protection
 - Surge protection
 - Antisabotage protection Tamper
- closing the enclosure lock
- convection cooling (forced only in the EN54C-10Axx)
- warranty 3 years from the production date

EN54C series power supply unit Power supplies for fire alarm systems 27,6 V DC



General description.

The buffer power supplies has been designed for an uninterrupted supply of fire alarm systems, smoke and heat control systems, fire protection equipment and fire automatics requiring stabilized voltage of 24 V DC (±15%). The power supplies are fitted with two independently protected AUX1 and AUX2 outputs, which provide a voltage of 27,6 V DC and the total current efficiency depending on the version:

The power supply model	Battery	Continuous operation Imax a	Instantaneous operation Imax b
EN54C-2A7	7 Ah	1,6 A	2 A
EN54C-2A17	17 Ah	1,2 A	2 A
EN54C-3A7	7 Ah	2,6 A	
EN54C-3A17	17 Ah	2,2 A	3 A
EN54C-3A28	28 Ah	1,8 A	
EN54C-5A7	7 Ah	4,6 A	
EN54C-5A17	17 Ah	4,2 A	
EN54C-5A28	28 Ah	3,8 A	5 A
EN54C-5A40	40 Ah	3,2 A	
EN54C-5A65	65 Ah	2,4 A	
EN54C-10A17	17 Ah	9,2 A	
EN54C-10A28	28 Ah	8,8 A	10.4
EN54C-10A40	40 Ah	8,2 A	10 A
EN54C-10A65	65 Ah	7,4 A	

In case of power loss, the PSU switches to battery power, providing uninterruptible power supply. The power supply unit is housed in a metal enclosure (color red RAL 3001) with space for battery. Power supply units works with maintenance-free lead acid batteries made with AGM technology or gel technology.

EN54C series power supply unit Power supplies for fire alarm systems 27,6 V DC



	1.
Functional class EN 12101-10:2007	A
Mains supply	~230 V; 50 Hz
Efficiency	89% max
Output voltage at 20 °C	22,0 V÷ 27,6 V DC – buffer operation
	20,0 V÷ 27,6 V DC – battery-assisted operation
Maximal resistance of the battery circuit	300m Ohm
Ripple voltage (max.)	30÷150m Vp-p max.
Current consumption by the PSU	52 ÷ 85mA
during battery-assisted operation	
Coefficient of temperature compensation of the	-36mV/ °C (-5 °C ÷ 40 °C)
battery voltage	-30111V/ *C (-3 *C + 40 *C)
The LoB low battery voltage indication	Ubat < 23 V, during battery mode
Overvoltage protection OVP	U>32 V±2 V, automatic recovery
Short-circuit protection SCP	F _{AUX1} , F _{AUX2} melting fuse (failure requires fuse replacement)
Overload protection OLP	105-150% of power supply, automatic recovery
Battery circuit protection SCP and reverse	F _{RAT} melting fuse (failure requires fuse replacement)
polarity connection	F _{BAT} melling luse (failure requires luse replacement)
Deep discharge battery protection UVP	U<20 V (± 2%) – disconnection of the batteries
TAMPER output indicating enclosure opening	Microswitch TAMPER
Technical outputs:	- relay type: 1 A@ 30 V DC /50 V AC
- EPS FLT; indicating AC power failure	- 10s time lag.
ALADM, indication callective failure	- relay type: 1 A@ 30 V DC /50 V AC
- ALARM; indicating collective failure	Classed investigation
EXTi technical inputs	Closed input – no indication
•	Open input - alarm
	- LEDs on the PCB of the power supply unit (see section 3.3)
Out the Handle of the	- LED panel
Optical indication:	230 V mains power supply ON
	DC power at the AUX outputs
	failure indication
Additional equipment	- fuse modules: EN54C-LB4, EN54C-LB8
(not included)	- sequential modules: EN54C-LS4, EN54C-LS8
Operating conditions	2nd environmental class (EN 12101-10:2007), -5°C÷40°C
Enclosure:	Steel plate DC01, 1,0÷1,5mm, color: RAL 3001 (red)
Closing:	Key lock
	Certificate of constancy of performance CNBOP-PIB No 1438-CPR-0628,
Certificates, declarations, warranty	certificate of approval CNBOP-PIB No 3501/2019,
	CE, RoHS, 3 years from the production date
Notes:	The enclosure does not adjoin the mounting surface so that cables can be led.
	Convection cooling.

	PSU power	Charging current	Enclosure dimensions
EN54C-2A7	FC 0 1M	0,4 A	335 x 308 x 82 [mm]
EN54C-2A17	56,8 W	0,8 A	390 x 406 x 88 [mm]
EN54C-3A7		0,4 A	335 x 308 x 82 [mm]
EN54C-3A17	85,2 W	0,8 A	390 x 406 x 88 [mm]
EN54C-3A28		1,2 A	425 x 411 x 178 [mm]
EN54C-5A7	142 W	0,4 A	335 x 308 x 82 [mm]
EN54C-5A17		0,8 A	390 x 406 x 88 [mm]
EN54C-5A28		1,2 A	425 x 411 x 178 [mm]
EN54C-5A40		1,8 A	425 x 411 x 178 [mm]
EN54C-5A65		2,6 A	416 x 618 x 180 [mm]
EN54C-10A17	- 284 W	0,8 A	390 x 406 x 88 [mm]
EN54C-10A28		1,2 A	425 x 411 x 178 [mm]
EN54C-10A40		1,8 A	425 x 411 x 178 [mm]
EN54C-10A65		2,6 A	416 x 618 x 180 [mm]

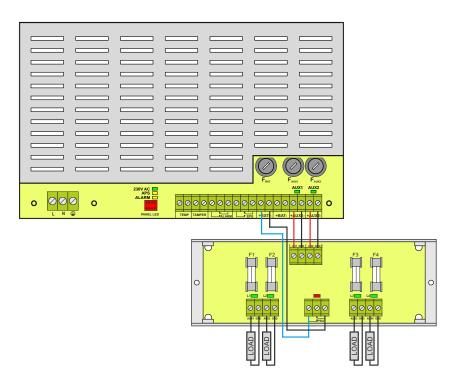


Fuse modules EN54C-LB4 and EN54C-LB8.

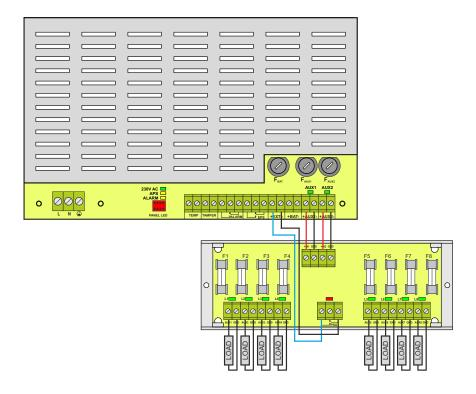
Fuse modules EN54C-LB4 and EN54C-LB8 allow to connect 4 or 8 receivers to the PSU. Output state is indicated by green LEDs.

Blown fuse signal is transmitted to the input of collective failure EXTi (ALARM) and saved in the internal memory of PSU.

The PSU's relay output can also be used for remote control, including external optical indication.



Example of a connection with the fuse module EN54C-LB4.

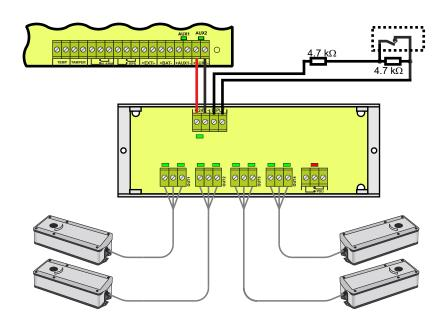


Example of a connection with the fuse module EN54C-LB8.

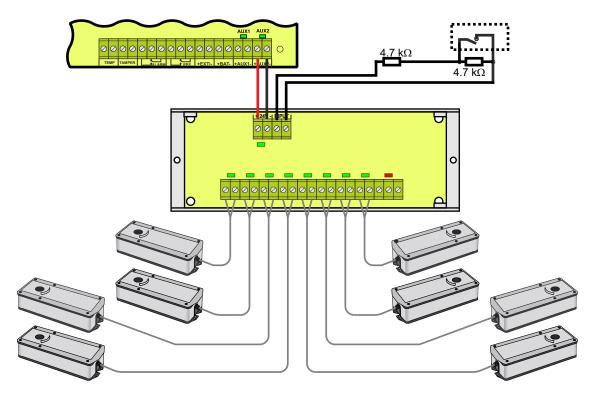


EN54C-LS4 and EN54C-LS8 sequential modules.

The sequential modules are designed for use with electric actuators without return spring (EN54C-LS4) and with electric actuators with return spring (EN54C-LS8) used for fire dampers and smoke vents. When switching on the electric actuator, a short-term current surge, exceeding its rated current, may occur. If multiple electric actuators are connected, the above-mentioned surge current poses a risk of incorrect operation of the power supply (e.g. triggering the protection of output circuit), despite not exceeding the current capacity of the power supply. The sequential switching module causes the receivers connected to its outputs to be sequentially switched, with a delay of 100 ms. Thanks to this solution, the surge current is reduced to the value ensuring correct operation of the power supply.



Example of connection of the EN54C-LS4 sequential module.



Example of connection of the EN54C-LS8 sequential module.